Learning project week - At the seaside Week 12 The Snail and the Whale - By Julia Donaldson



Reading Challenge 2020 – The Library reading challenge has begun! It is all online and easy to sign up just click on this link https://summerreadingchallenge.org.uk/

For more information the letter is on the bottom of this pack!



Would you like a merit award? Your teachers are going to pick a child working from home and a child in school to have a merit each week. It could be you! Make sure you are emailing in pictures of your work. Good luck

For more information see letter on the bottom of this pack!

Age range EYFS/ Reception

Dear Reception,

This is our final week of home learning and our theme will be "the Seaside" and we have put together a range of fun activities linked to this topic.

Thank you to everyone for supporting your child with their learning during this time. We really appreciate all you have done to support your child and look forward to seeing you in September.

Take care and best wishes from the Reception Team

sa.magill@violetway.org <u>b.price@violeyway.org</u> <u>d.collins@violetway.org</u>

Maths	Reading
(Aim to do 1 per day)	(Aim to do 1 per day)
	The snail and the Whale – Julia Donaldson
Follow the activities on: White Rose maths -	https://www.youtube.com/watch?v=3ZAtKDaFU6c
https://whiterosemaths.com/homelearning/early-years/	Sharing a shell – Julia Donaldson
week 12 – beginning 13 th July	https://www.youtube.com/watch?v=I42fh58uGoY
	The Night Pirates - The night pirates -
It is the last week of term!!!!!	https://www.youtube.com/watch?v=KnVP6iBAvHg

This week you can choose from a variety of summer maths activities. There is a range of activities from dot to dot pictures to addition problems.

Try and complete one per day.

See booklet below.

Practice these songs everyday before maths

Count forwards to 20 song

https://www.youtube.com/watch?v=7D4K9oi7oBMC

Count backwards to 20 song

https://www.youtube.com/watch?v=ShqXL-zfLxY

Pirates Stories -

https://central.espresso.co.uk/espresso/primary_uk/subject/module/frontscreen/item1111868/grade1/index.html

Username-student27647

Password-violet

Lighthouse keepers lunch -

https://www.youtube.com/watch?v=46wCR q50Wwg

Reading activity -

Play Story charades

Write some of your favourite stories on bits of paper and put them in a pot. Pick on out and act it to your family. Can they guess what story you have picked?

Make your child the star –

Read one of your favourite books but substitutes the main characters name for yours.

Become a cartographer

Pick your favourite story and see if you can create your own illustration/cartoon for the story.

Read a recipe

Pick your favourite desert recipe and read the instructions as you create it.

Poems and nursery rhymes - Go to BBC schools radio Nursery Rhymes

https://www.bbc.co.uk/teach/school-radio/nursery-rhymes-a-to-h-index/z4ddgwx

Find a rhyme/song you can learn and enjoy by heart

Ongoing reading activities

- Read a variety of books at home. Favourites can be repeated. Hearing the patterns of language in a story will support your child's language development.
- Children to read to parents daily.

- https://www.oxfordowl.co.uk/for-home/find-a-book/library-page/ Oxford Owl has free eBooks to read.
- With your child, look in magazines, newspapers and books for the tricky words they are currently learning. They could use a highlighter to highlight in magazines and newspapers.

Writing

(Aim to do 1 per day)

Please remember that in reception children are at very different levels of writing ability. Some will confidently be able to write sentences whilst others will just attempt to write words to go with pictures.

It is the last week of term!!!!!!

This week's theme is summer and the beach. Here are some writing activities you may like to do. You do not have to do them all we have just provided you with some activities.

- Set up and ice-cream shop and write a list of the flavours you have.
- Create a poster for the best icecream ever invented
- Make a bucket list of things you would like to do over the summer.
- Design your own sandcastle and write a sentence about who lives in there.

Phonics

(Aim to do 1 per day)

Take part in daily phonics lesson:

www.ruthmiskin.com/en

Ruth Misken You Tube – Watch daily phonics lesson 9.30 Set 1 sounds 10.00 set 2 speed sounds. (Children in Miss Gower's, (initial sounds) Mrs Taylor's (green words) and Mrs Collins's (ditty books) phonics group can focus on watching set 1 sounds. Children in Mrs Magill's (green books) and Miss Price's (pink books) phonics can watch set 2 sounds video.

All sounds recap

Phonics treasure or trash game.

Read the words. Make sure you spot the special friends – Are they a real word or a fake word? (sheet below)

Espresso phonics - FS – Literacy – Phonics - You can take part in a range of games and watch videos in phase 1 and 2.

https://central.espresso.co.uk/espresso/primary_uk/subject/module/sub_modules_index/item72024/gra_def/index.html?source=subject-Literacy-F-Literacy-Resource%20types

username-student27647

 Create a poster explaining why we need to recycle and keep our beaches clean. Password-violet

Phonics play games- username:

march20 password: home

https://www.phonicsplay.co.uk/

• Espress – foundation – phonics – activities – for a range of games

Other - Summer fun!!

Make your own ice cream - Science experiment

https://www.science-sparks.com/how-to-make-ice-cream-with-ice-and-salt/

This is a really simple way to make your own i-cream



Shadow drawing

https://www.youtube.com/watch?v=SAX3OJdZZBo







Make your own ice cream







Make your own Tie Dye t-shirt

https://www.youtube.com/watch?v=y30EeVgekT0



Science experiments

https://www.youtube.com/watch?v=PImWZjFM3qE







Walking Rainbow

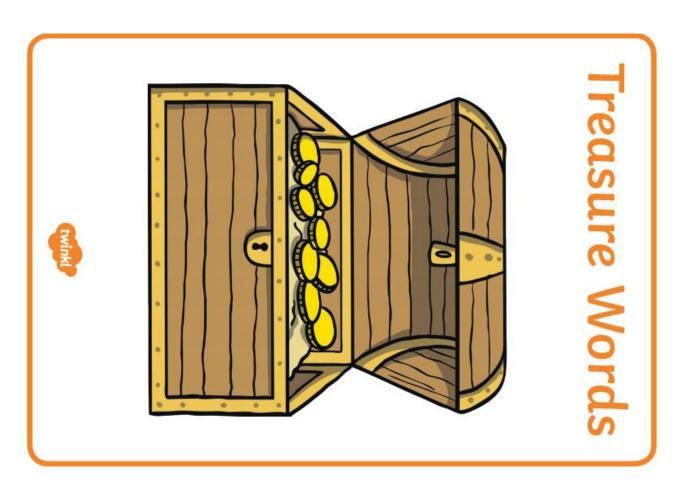
Magic milk


Elephant toothpaste

Music


Charanga – You can find your username and password in your red book. https://www.entrustinteractivemusic.co.uk/yumu

Purple mash Expresso






Level 1



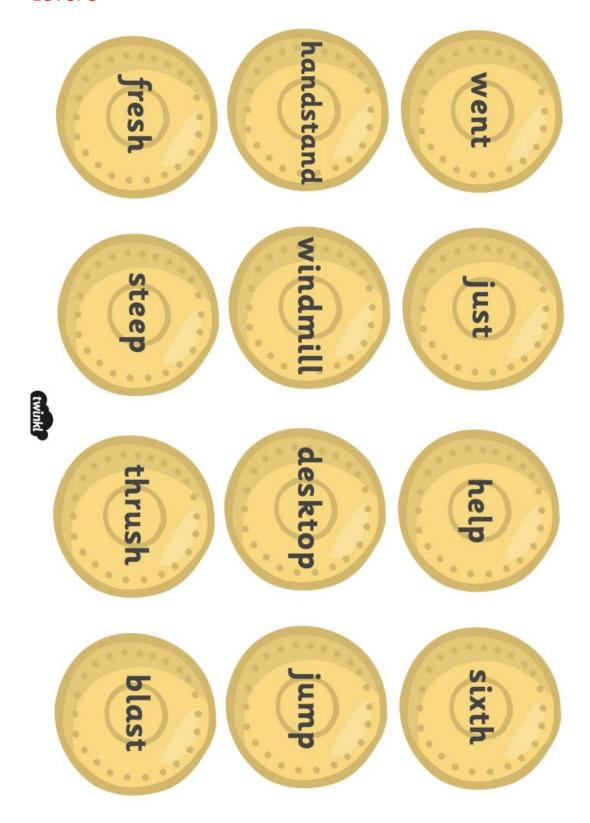



Level 2






Level 3



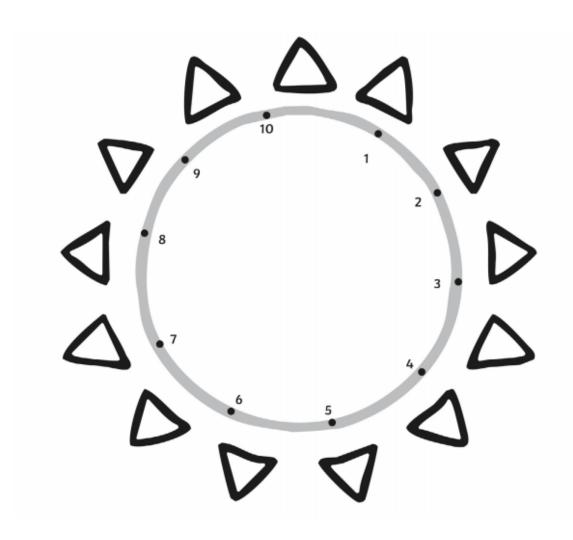


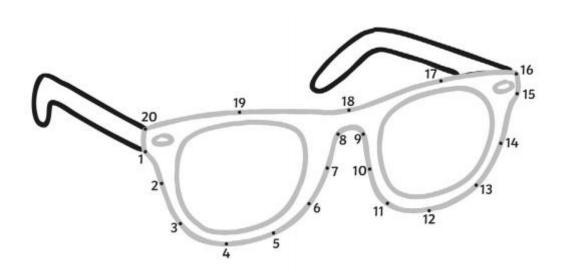
EYFS Summer-Themed Maths Activities

Name: _____










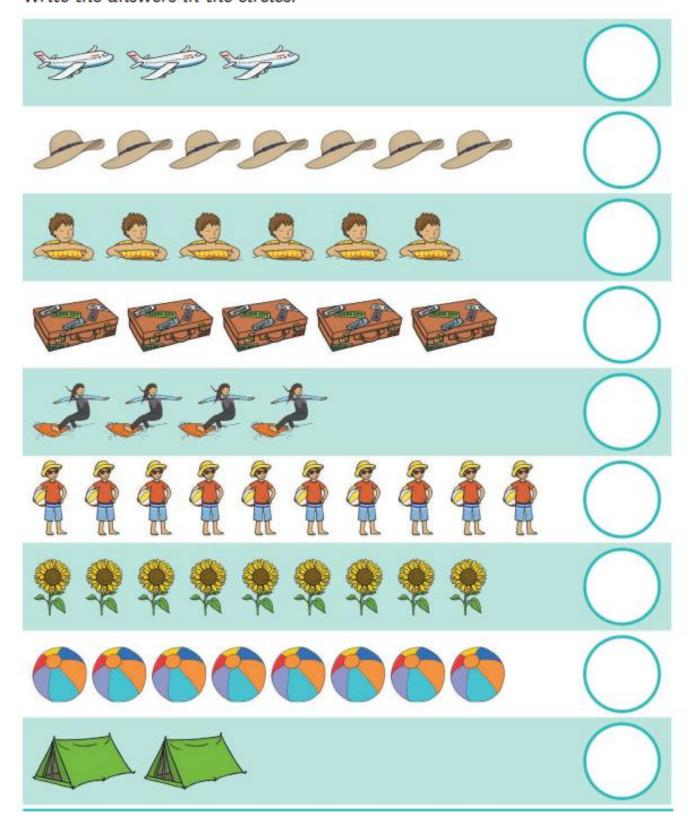
Summer Addition

Write the answers in the circles.



Summer Counting

Write the answers in the circles.




Roll and Colour

Instructions:

- 1. Roll the dice.
- 2. Add the numbers together.
- 3. Colour the answer!


Two player:

Each player chooses a colour. The winner is the one with the most pictures in their colour at the end.




Summer Size Matching

Circle the picture that is the same size as the first picture.



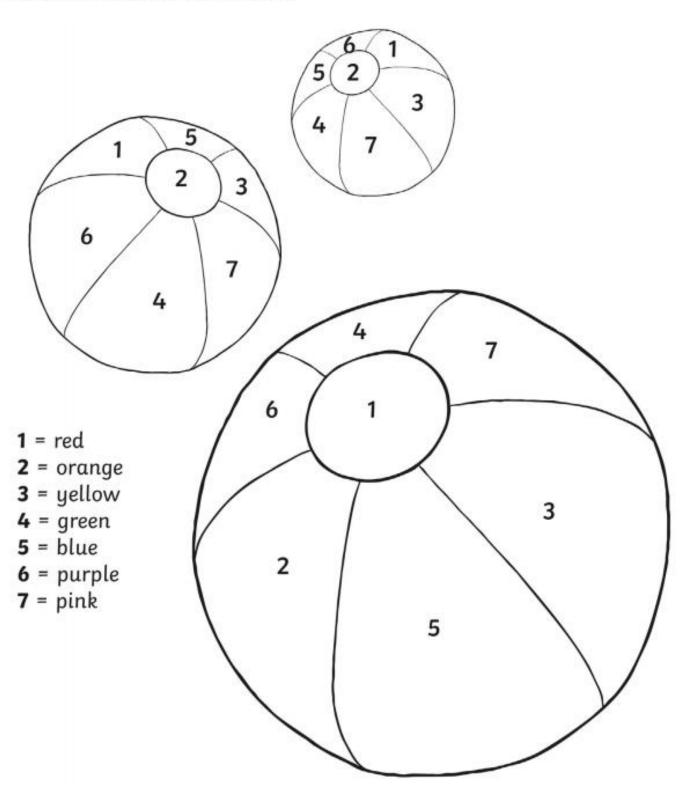
Number 0-10 Beach Scene Magnifying Glass Activity

Use a magnifying glass to spot the tiny numbers in the picture. Can you find all 10?




Summer Colour by Number


Match the colour to the numbers.



Summer Counting in 10s Missing Numbers



Summer I Spy and Count to 20



Under the Sea Learning Challenge

Talk to a grown-up about how to stay safe around water.

Find out 3 facts about a creature that lives under the sea, to share with the rest of the class

There are lots of fish under the sea. Can you think of 3 other words that end with 'sh'?

Have a look
around your home and
find 2 things that you
think will float and 2 things
that you think will sink.
Ask a grown up to help
you test if you are
right.

Imagine you
have found a magic
shell. You can have
one wish. Draw a
picture to show us
what your wish
would be!

Some animals
that live under the sea
have fins to help them
move around. Other animals
have legs to move around
with. Can you think of some
sea creatures that have
fins and some that
have legs?



At Violet Way we are enjoying having some of our children back in school and they are working so hard. Class teachers also know that children at home are working really hard with their home learning from all of the email updates we have been getting.

We would like to celebrate all of the hard work children have been doing both in school and at home by giving out weekly merits. Although we can't celebrate them altogether in our merit assembly we can share our merits on the school website and email merit certificates to the children so they have one to keep.

Each Reception and Year 1 teacher will choose a merit for someone who has been working hard in school in their bubble and a merit for someone for someone who has been doing some brilliant home learning. Year 2 teachers will choose a merit for home learning and for a child from the Year 2 Key Worker bubble.

Please make sure you keep emailing home learning to class teachers so they can see what you have been up to.

We look forward to giving out some merit certificates very soon!



Summer Reading Challenge 2020



Dear Parents

This year's Summer Reading Challenge has launched at the start of June. The Summer Reading Challenge takes place every year during the summer holidays and normally children attend their local library to complete it. This year due to COVID -19 it will take place online. It's free to join and this year the theme is 'The Silly Squad' There are lots of activities on the webiste linked to the reading challenge to keep the boredom at bay and also to keep the children's interest and enjoyment in reading. It will also provide you with more texts that you can access to read with your children whilst you are at home. To complete the reading challenge you need to go to the following website and join:

https://summerreadingchallenge.org.uk/

We want as many children to complete the reading challenge as possible. You have till September to complete it. We look forward to hearing all about you completing the challenge in September.

Happy Reading

Mrs Williams Deputy Headteacher